

Successful Strategies of Rural Communities in the Opioid Epidemic

Health Services Advisory Group (HSAG)

Wednesday, March 29, 2023



Learning Objectives

- Gain insight on the prevalence of the opioid epidemic in rural areas.
- Hear about hospital's challenges and local solutions to address the needs of rural communities.
- Understand the importance of connecting all community partners in the opioid response.



Our Guest Speakers



Arianna Campbell, PA

Senior Advisor of MAT for US Acute Care Solutions Chair of the SUD Committee Marshall Community Hospital Director and Co-Principal Investigator for the Bridge Program



Jason Zibart, BS Community Connected Health Manager Benson Hospital



Successful Strategies to Address Opioid Use Disorder (OUD) in Rural Communities

Arianna Campbell, PA-C, Co-Principal Investigator Bridge

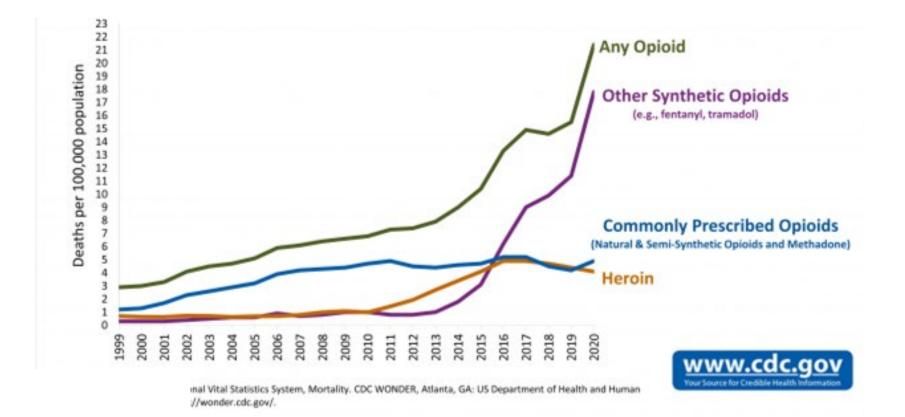




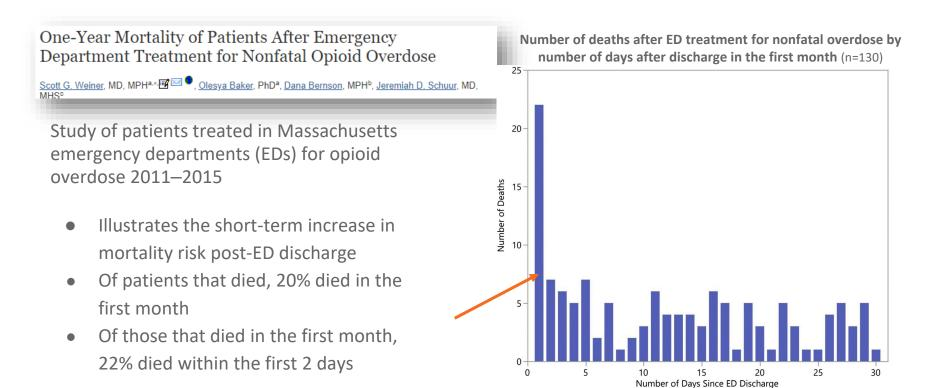
CA Bridge is a program of the Public Health Institute. © 2023, California Department of Health Care Services. The Public Health Institute promotes health, well-being, and quality of life for people throughout California, across the nation, and around the world.

Content available under Creative Commons Attribution-NonCommercial NoDerivatives 4.0 International (CC BY-NC-ND 4.0). <u>https://creativecommons.org/licenses/by-nc-nd/4.0/legalcode</u>.

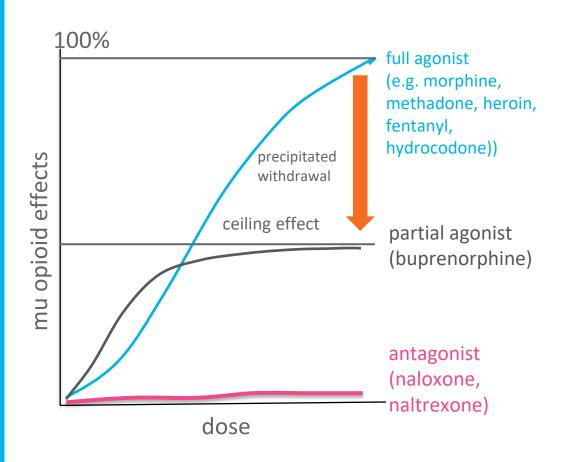
Overdose Death Rates Involving Opioids, by Type United States, 1999–2020



Recognize that OUD is an **emergency and**, this is our **job**

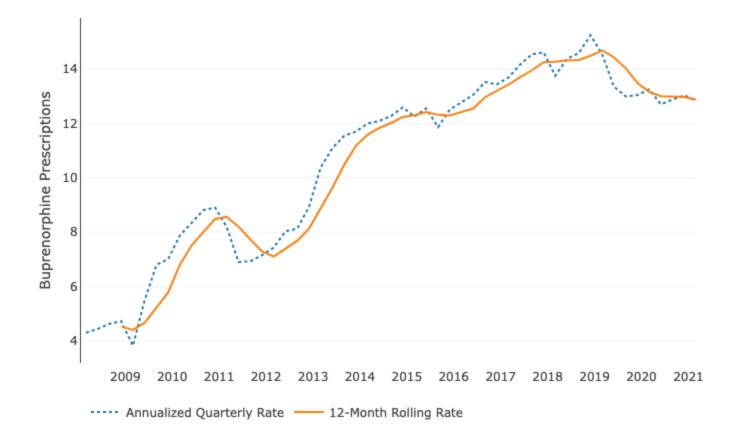


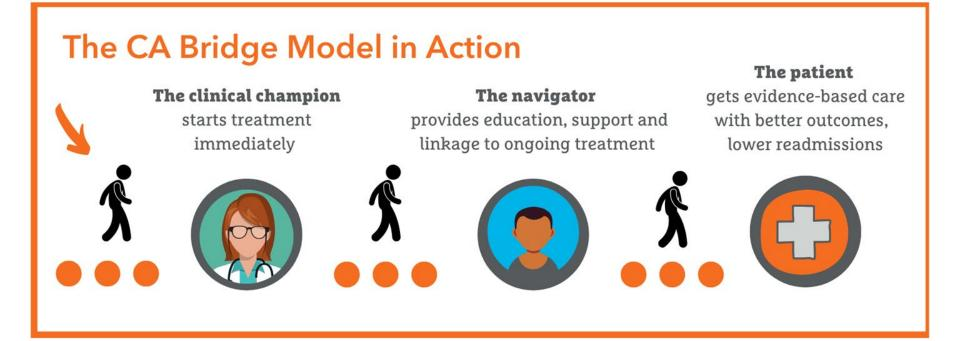
Major Features of Buprenorphine



The new standard of care.

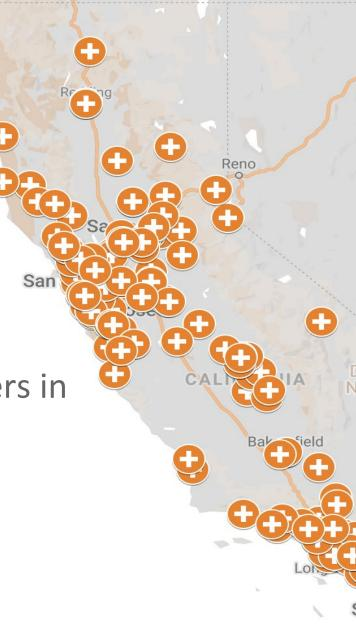
Buprenorphine Prescriptions | Total Population Age-Adjusted Rate per 1,000 Residents

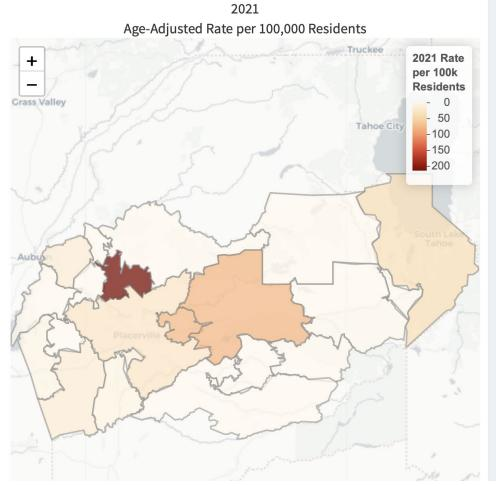


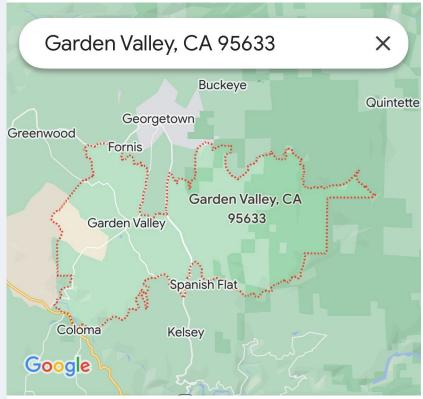




Goal: 24-7 access to high quality treatment of substance use disorders in all California hospitals by **2025**.







Any Opioid-Related Overdose Deaths - Total County Population, El Dorado,

CA Bridge Model

Revolutionizing The System Of Care

Low-Barrier Treatment



Connection to Care and Community



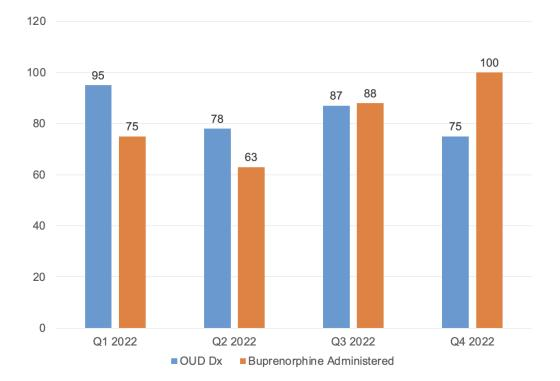
Culture of Harm Reduction

CA Bridge Model: Rural Treatment

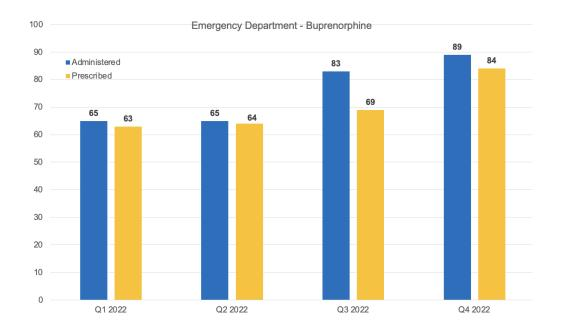
- Bup on Formulary
- Provide rapid, same-day treatment in response to patient needs.
- Clinical Champion
- Referral Site
- Leadership Support



High Quality Treatment



Facilitate a Simple Process





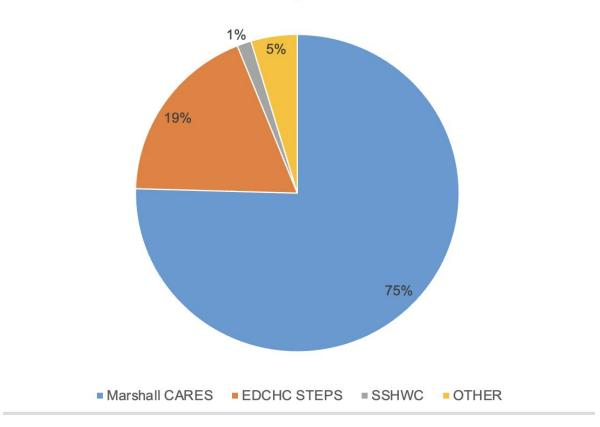
CA Bridge Model: Rural Connection

- Link patients to ongoing care
- Join Overdose Coalition
- Connect with county
- Provide education and outreach
- Motivate nurses
- Signage

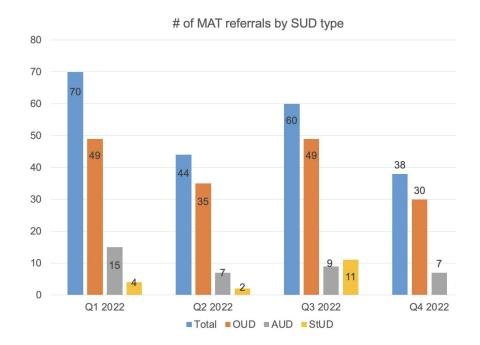


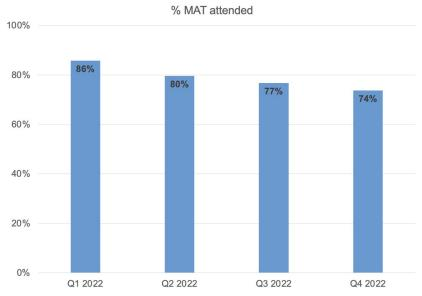
Patient Choice

MAT Referrals By Location - 2022



Include All Substances



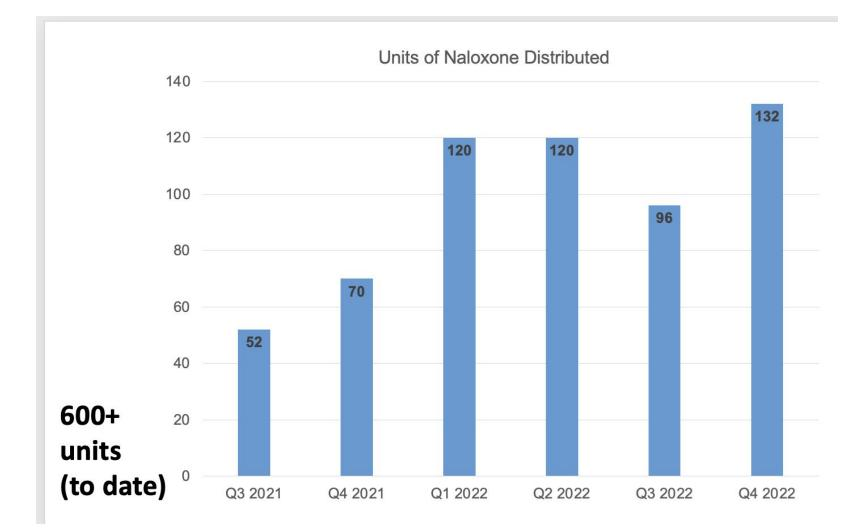


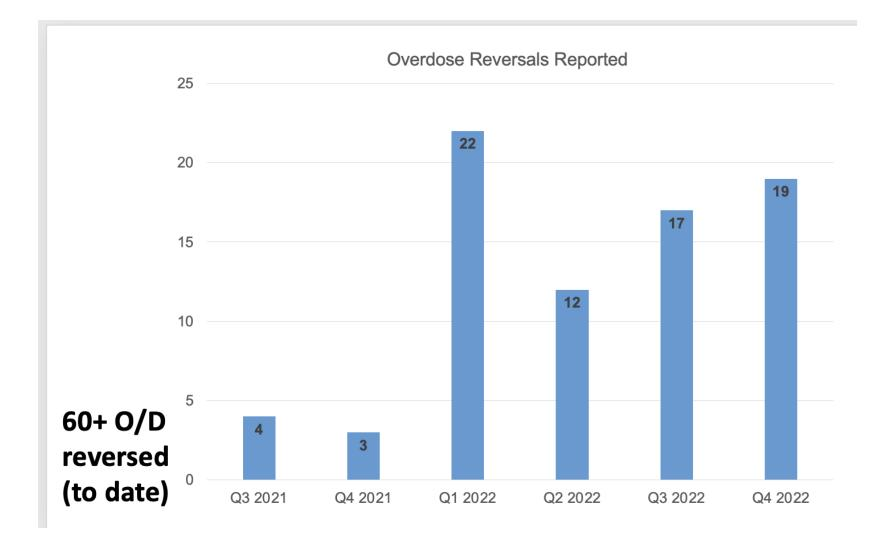


CA Bridge Model: Culture

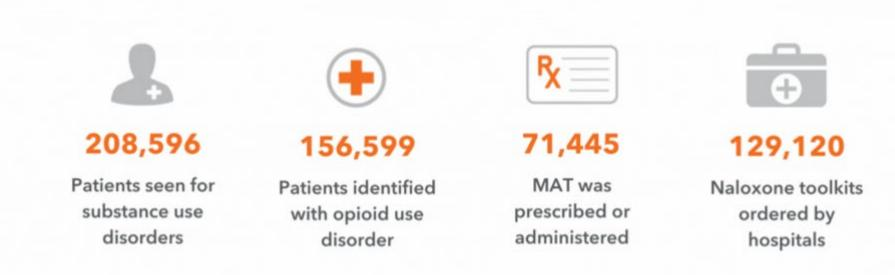
- Engage pharmacies
- Talk to local jail
- Identify transportation
- Watch follow-up
- Consider housing
- Look at equity
- Naloxone access







CA Bridge Impact: To-Date



From 2019 through now, 200 hospitals implemented the CA Bridge model, helping thousands of patients get treatment.

Guide to Naloxone Distribution June 2022

Numbers of naloxone kits ordered by hospitals <u>129,120</u>

as of December 2023



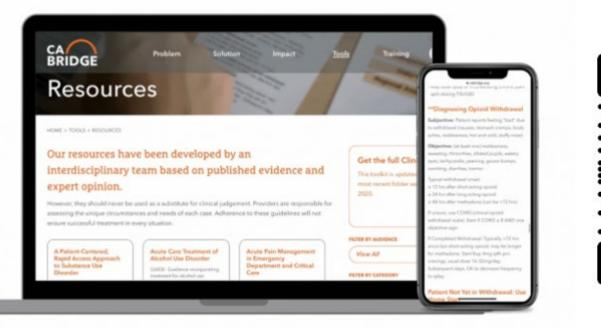




Q&A



Resources





Request Technical Assistance

CA Bridge provides technical assistance to any hospital or health system seeking support to educate clinicians and health systems on medication for addiction treatment (MAT). Submit a formal request here.



Join us.

cabridge.org

Visit our website for tools and resources

cabridge.org/join-us

Join our email list for new announcements

f y O @BridgeToTx

Opioids & Addiction

An Overview of Cochise County Arizona

Cochise County Background

- Population 125,447
- Area 6,219 sq miles (about the size of Rhode Island & Connecticut combined
- 4 Hospitals (3 critical access with less than 25 beds each)
- Social Determinants of Health
- 21.6% Child food insecurity rate
- \$48,649 Median Household Income



Addiction & Mental Health

Out of Sight, Out of Mind: Mental Health Care in Rural America

Four residents of rural Cochise County, Arizona struggle within a criminal justice system in which the de facto mental health facility is the county jail.



https://www.youtube.com/watch?v=jVrQ_LIKGVM&t=18s

Cochise County Incarceration

- 4,000 people per year
- "Only about 2% of the inmates at the jail are violent criminals. About 98% of those who currently have a jail address are there due to mental health issues and addiction." Richard Karwaczka Cochise County Administrator March 14, 2023
- Largest provider of behavioral health services
- New jail tax vote \$90 million



Prescription Drug Abuse & Illegal Drug Traffic

- A DEA designated High Intensity Drug Trafficking Area/Corridor
- 90% of heroin traffic
- 26% of adults misuse prescription drugs
- 10.8% of 8th graders have used opioids
- Border Patrol secondary checkpoints





Prescribed Medication Trends (Population 125,447)

ADHS Prescription Dashboard

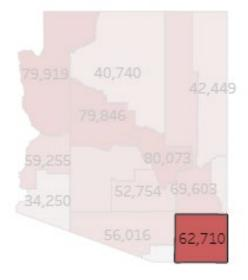
- 2018; 81,723
- 2019; 74,908
- 2020; 70,504
- 2021; 65,121
- 2022; 55,436
- 2023; 10,385

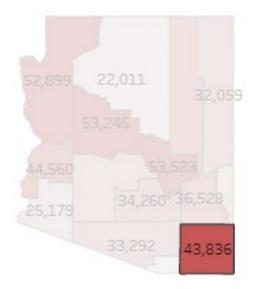
HOME	AUDIENCES	TOPICS	DIVISIONS	A-Z INDEX	ENHANCED	BY Google	٩
Opioid Preventio	n / Opioid Prevention - C	Opioid Prescriptions					
\sim	~	Φ	r Ch		ມ :::		
\otimes	AQ.	\overline{a}	Ē	₽ ₽	÷.	<u>∭</u> e	E
Non-fatal Overdoses	Drugs in Non- fatal Overdoses	Overdose Deaths	Emergency & Inpatient V	EMS/Law isits Enforcement	Naloxone Administration	Overdoses by Local Area	Opioid Prescription

Data is currently selected for: Arizona || 202

Hover for more infor

Opioid Prescriptions per 100,000 People 2018 (Left) vs. 2022 (Right)





MENTAL HEALTH, ALCOHOL & SUBSTANCE ABUSE

GOAL #1: To affect state, county and local policy changes that allow and implement diversion from jail and/or prison for individuals diagnosed with mental illness and/or substance use disorder (SUD).

Objective: Reduced incidence of incarceration for MH/SUD and increased incidence in

	Charles 10	Charles - D	
Strategy 1	Strategy 2	Strategy 3	Strategy 4
Complete a	Develop a broad-based	Develop a systematic	Ensure Cochise
community capacity	education and training	and sustainable	County is engaged an
assessment: Identify	program on MH/SUD	communication	involved in all
and map all existing	for law enforcement,	structure among law	statewide resources,
resources and gaps	first responders,	enforcement, judicial,	regulations and
(including eligibility,	community providers	resources and	initiatives for MH/
iccess and coverage)	and volunteers	providers who are	SUD, including the
for MH and SAD in	regarding a	involved with MH/	opioid crisis.
Cochise County.	comprehensive approach to diversion.	SUD.	

GOAL #2: Promote and expand mental health wellness and substance use disorder resources across the lifespan for all in Cochise County.

Dbjective: Increased incidence of participation by individuals affected by MH and/or SUC in community programs.

Strategy 1	Strategy 2	Strategy 3
Develop a systematic and sustainable	Initiate a formal process to	Develop a county-wide
communication and advertising	engage stakeholders on the	approach to reduce opiol
structure to increase shared under-	creation of community-based	addiction and deaths.
standing among all organizations,	infrastructure for MH/SUD	Support local
agencies and residents about access	acute treatment and resource	municipalities in
to resources and systems.	center.	individualized approaches

County CHNA

The County CHNA is done every 5 years

Cochise Addiction & Recovery Program (CARP)

- 22 Community partners collaborating
- Shared information and resources



Reentry Coalition

- Goal is to promote the successful reintegration of Cochise County ex-offenders returning to the community
- Help people get access to behavior health services outside of the jail system



New School Mental Health Consortium Primary Prevention vs Tertiary Treatment

- \$1.3 Million investment
- Connect healthcare providers with school districts, and works in tandem with the Cochise County Sheriff's Office's Crisis Response Team
- Address the root causes or the symptoms



8.8 million young adults reported having a mental illness



42% of those with mental illness went untreated




5.1 million young adults reporte having a substance use disorder

87% of those with subs use disorders wer untreated

Now and the Future in Cochise County

Images from the University of Delaware



Been HE STREAM PARABLE

As you look farther upstream, you notice bridges in various states of repair along the river. Some are strong, made of sturdy components. Others are weak and debilitated, with missing boards or flimsy railings. It doesn't surprise you that most of the people falling in the river are crossing the poorly made bridges, while those individuals that live near or travel across the strong bridges are protected. Of course, all of the bridges could use more reinforcement, but it's easy to see which bridges need the most attention.

Questions?

Jason Zibart jason.zibart@Bensonhospital.org 520.720.6613










HSAG Tools and Resources | Podcast Series





HSAG Tools and Resources | CAH Tools

Opioid Stewardship



About Opioid Stewardship

The opioid epidemic continues to be a serious public health threat nationally. The primary evidence-based strategy to effectively address this crisis in our healthcare communities is a having a robust opioid stewardship program (OSP). To support provider OSP implementation efforts, HSAG has developed this resource site to provide guidance and information from safe and appropriate prescribing of opioids to navigating the complex issues associated with opioid use disorder (OUD). The following resources are categorized by the elements of opioid stewardship they support and include gap assessments, links to guidelines, webinars, and vetted evidence-based literature and toolkits.



National

Arizona

- ADHS—Arizona Opioid Prescribing Guidelines
- ADHS—Preventing Overdose from a Hospital Setting
- Arizona Opioid Assistance & Referral (OAR) Line
- The Arizona Pain and Addiction Curriculum Clinical Resource Compendium 2019
- · Arizona Guidelines for Emergency Department Controlled Substances Prescribing Full Report
- Arizona Opioid Action Plan Version 2.0
- OSP Evidence-Based Solutions to Consider for AZ Critical Access Hospitals
- HSAG OSP Gap Assessment | Specific Considerations for AZ Critical Access and Rural Hospitals

https://www.hsag.com/osp-resources



HSAG Upcoming Webinar | May 23, 2023

ERAS – Enhanced Recovery After Surgery Improving Opioid Stewardship Across the Surgical Continuum

Tuesday, May 23, 2023, 11:00 a.m. to 12:00 p.m. PT.

12 noon Mountain | 1 p.m. Central | 2 p.m. Eastern

Opioids remain an important component of modern anesthesia and postoperative pain management. Multimodal anesthesia and analgesia based on opioid-free or opioid-sparing regimens have demonstrated the ability to limit perioperative opioid consumption across several surgical specialties with diminished opioid exposure, availability of opioids, and the risk of prolonged use or misuse. During this webinar, a team of (ERAS) Enhanced Revoery After Surgery experts from the Medical University of South Carolina (MUSC) will share their journey to successfully implement enhanced recovery after surgery protocols and how hospitals can work together to improve their ERAS programs through collaboration.

The webinar will review enhanced recovery after surgery, what it is, how it can vary by surgery, how to implement a program, and how hospitals can work together to improve their programs through collaboration. Special emphasis will be placed on the opioid sparing pain management techniques involved with enhanced recovery programs.

Objectives:

- · Gain insight on the implementation of the ERAS program at MUSC.
- Hear about its impact on the reduction of patient's hospital stays and the use of PCAs (post-controlled analgesia) following colorectal surgeries and other procedures.
- · Understand the importance of implementing opioid-free surgery to curb opioid use and potential addiction for patients.

CEs available. More information to come.

https://www.hsag.com/medicare-providers/osp-quickinar-series/#_OSP_Webinars



Continuing Education (CE) Credits

- The link to request CE credit will be included in the follow up email sent directly to you by Webex.
- Each attendee will need to log into the Learning Management Center (LMC) and complete the form to obtain CE credit.

Health Services Advisory Group, Inc., is the CE provider for this event. Provider approved by the CA Board of Registered Nursing, Provider Number 16578, for 1.5 contact hours; and approved by the California Nursing Home Administrator Program, Provider Number 1729, for 2.0 contact hours. To receive your CE certificate for Week 5 of the ECHO Nursing Home COVID-19 Action Network, please click on one of the following links if you are a new or existing user of the HSAG LMC. Once you are set up as an existing user, the following is a link directly to the HSAG LMC to manage your account: https://lmc.hshapps.com.







This material was prepared by Health Services Advisory Group (HSAG), a Quality Innovation Network-Quality Improvement Organization (QIN-QIO) under contract with the Centers for Medicare & Medicaid Services (CMS), an agency of the U.S. Department of Health and Human Services (HHS). Views expressed in this material do not necessarily reflect the official views or policy of CMS or HHS, and any reference to a specific product or entity herein does not constitute endorsement of that product or entity by CMS or HHS. Publication No. QN-12SOW-XC-03262023-01

